CapMetro

Cap Metro Title VI Policy Update

Why Title VI Applies to CapMetro

Title VI prohibits discrimination on the basis of race, color, and national origin in programs and activities receiving federal financial assistance.

*Subsequent Federal regulations extended this protection to discrimination on the basis of income.




Title VI Service Equity Analyses

Does this change unfairly impact:



Minority Populations?

"Disparate Impact"



Low Income Populations?

"Disproportionate Burden"



CapMetro Title VI Policies

Major Service Change Policy

When CapMetro is required to conduct service equity analyses

A service change that affects 25% of a route's annual miles or hours

Disparate Impact/ Disproportionate Burden Policy

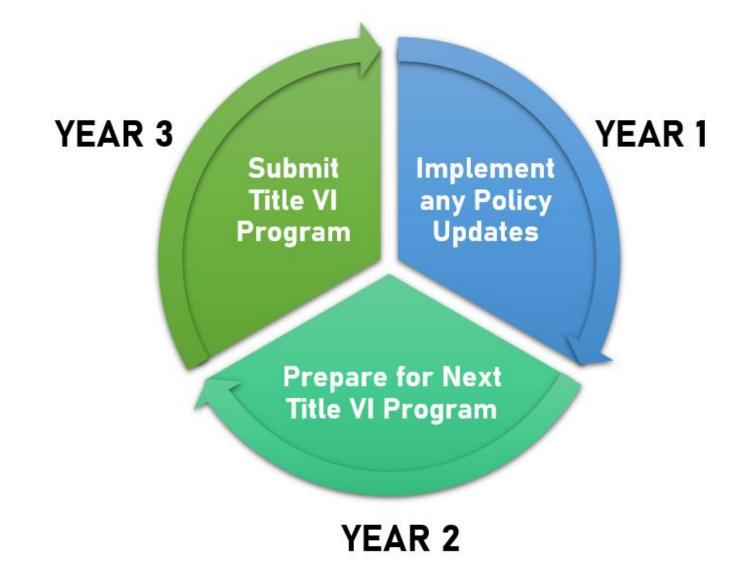
Determines how disproportionate impacts to minority and low-income populations are identified

When a minority or low-income population receives

- More than 2% of their share of the adverse effects of a service change, or;
- Less than 2% of the benefits of a service change



Review of CapMetro Title VI Policies



Summary of Updates to the Title VI Policy



Use data from our on-board survey, conducted every 5 years




Update the analysis to include the service area average as the baseline for determining potential adverse impacts

Updates to the Title VI Policy

Use data from our on-board survey, conducted every 5 years

- Utilizing the recent on-board survey data
- Statistically significant demographic info
- Most accurate picture of our riders
- Can vary from Census data





Updates to the Policy - Example 1

Update the analysis to include the service area average as the baseline for determining potential adverse impacts

Hypothetical Example:

	Minority Riders on Route (On Board Survey)	Minority Riders in the Service Area (On Board Survey)	Disparate Impact Threshold	Difference	DI?
Route A	72%	69%	2%	3%	YES



Updates to the Policy – Example 2

Update the analysis to include the service area average as the baseline for determining potential adverse impacts

Hv	noth	etical	Examp	le:
119	pour	cucai	Lannp	ic.

	Low-Income Riders on Route (On Board Survey)	Low-Income Riders in the Service Area (On Board Survey)	Disproportionate Burden Threshold	Difference	DB?
Route B	80%	49%	2%	31%	YES



Updates to the Policy - Example 3


Update the analysis to include the service area average as the baseline for determining potential adverse impacts

Hypothetical Example:		Minority			
	Minority Riders on Route (On- Board Survey)	Riders in Service Area (On-Board Survey)	Disparate Impact Threshold	Difference	DI?
Route C	30%	69%	2%	-39%	NO

30% - 69% = -39%



What happens when there is a finding?







MITIGATE



IMPLEMENT



Public Engagement Efforts







EMAILS



PRINTED FLYERS



TEXT ALERTS



AT-STOP SIGNAGE



OUTREACH AT STOPS



ADVISORY COMMITTEE PRESENTATIONS



ONLINE VIRTUAL
OPEN HOUSE



PUBLIC HEARING
(APRIL 10TH)



BOARD ACTION (MAY 20TH)



How to Provide Feedback



• www.capmetro.org/TitleVIcompliance

Email us at engage@capmetro.org

• Join us for a public hearing at 2910 E 5th Street on April 10, 2024 @ 12:15PM

Thank you!

CapMetro

Thank you!